





Preumetic Rivet Nut Setter

SPEED

Operating speed

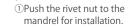
40% up / comparing with previous LOBSTER model

Easily insert rivet nuts

Simply push the rivet nut to the mandrel

Clutch mechanism

Make accurate installation and avoid working failure



②Pull the trigger to set the

rivet nut to the material.



PAWER

Previous model



N1A2 25kN

Approximately 40% UP!!

Ø

Applicable to M12 rivet nuts



Less fatigue

■Dimensional

drawing

One-touch reverse

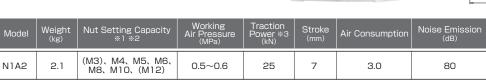
Reverse button for in case of accident



Approximately 20 % weight saving!!

(Compared with LOBSTER previous model)





- *1 When using M3, M12 rivet nuts, please purchase screw mandrel and nosepiece sold separately.
- *2 Except rivet nuts unworkable within the tool specifications
- *3 When air pressure is 0.6MPa

New Release with N1A2 LOBSTER M12 Rivet Nut (production by order)

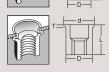
Model	Material	Compatible Screw	Nut Setting Capacity (mm)	Hole Diameter (ømm)	Outer Dimensions (mm)				Torque	Tensile	
					D	d	T	L	((11.111)	(KIN)	Package
NSD1240M	Steel	M12×1.75	2.5~4.0	16.1	16.0	19.0	1.5	20.0	117.7	40.2	300
NSK1240M					16.0	18.0	0.7	20.8			

*When using N1A2, please adjust the air pressure more than 0.55MPa.

*Please contact your nearest LOBSTER dealer for the product information and the price.

Large flange NSD1240M

Small flange NSK1240M



⚠ Caution for secure usage

Be sure to read enclosed Instruction Manual carefully and make sure that you understand them thoroughly before using this tool.

•All dimensions are nominal and subject to tolerances.

Specification are subject to change without prior notice.

